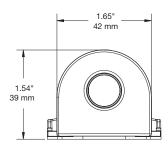
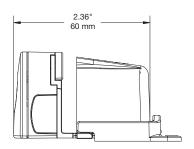
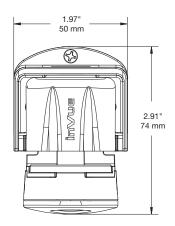
SPECIFICATIONS

L440 (PL901):

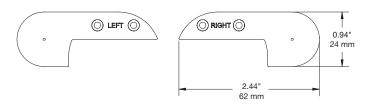






L440 Door Brace Kit (PL920-01):



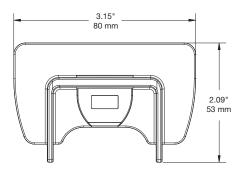


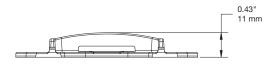


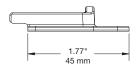


SPECIFICATIONS

L440 Glass Mounting Kit (PL920-2):



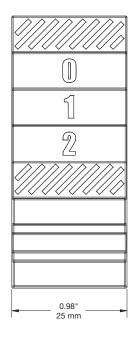




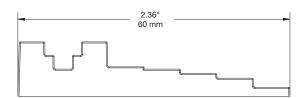


SPECIFICATIONS

L440 Sizing Tool (PL952):









PRODUCT ORDERING

ORDER CODE	DESCRIPTION	NOTES
PL901	L440	
PL920-01	L440 Door Brace Kit	
PL920-2	L440 Glass Mounting Kit	
PL942	L440 Replacement Adhesive Kit	
PL943	L440 Glass Mount Adhesive Replacement	
PL952	L440 Sizing Tool	

invue.com

©2018 InVue Security Products. No endorsement of InVue products has been made by any of the manufacturers of the products shown. Product is sold pursuant to InVue's warranty which can be found at www.invue.com/warranty.

THE AMERICAS 704.752.6513 • 888.55.INVUE EUROPE, MIDDLE EAST & AFRICA +31.23.8900150 ASIA PACIFIC +852.3127.6811



