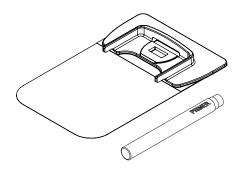
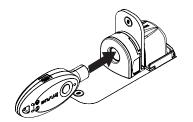
## **InV**ue

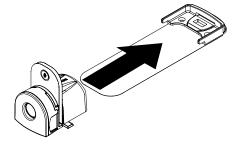
L440

Glass Mount Strike Plate PL920-2



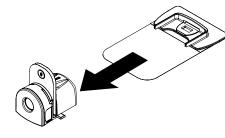


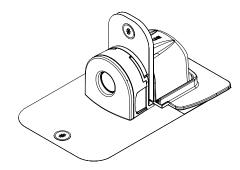




**Note:** If the key does not beep and makes a "knack-knack" sound it means the key was pulled away too soon. Try again and wait for the beep before pulling the key away.









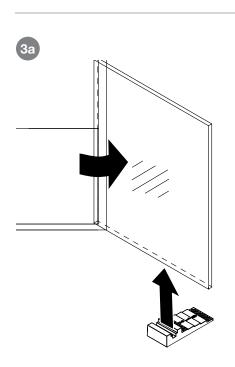


Or





CAUTION: If the L440 will be installed on a double door fixture please see the instruction sheet for the door brace (PL920-01).



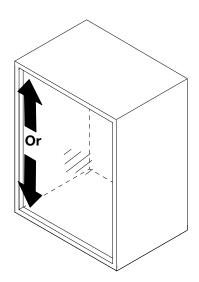


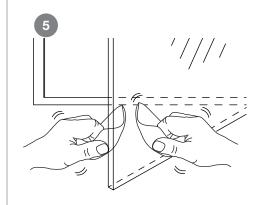


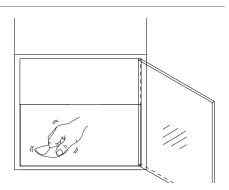


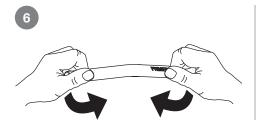


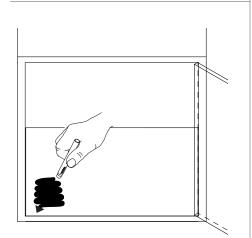


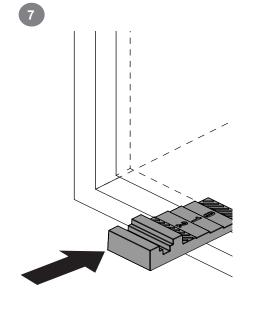




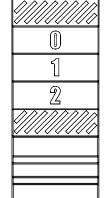












= Do Not Install

= No Shim (Proceed to step 10)

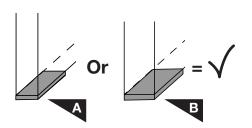
= 1 Shim

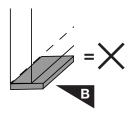
= 2 Shims

= Do Not Install



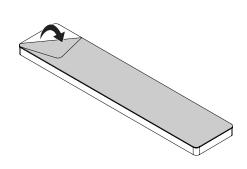
If needed from steps 6 & 7.

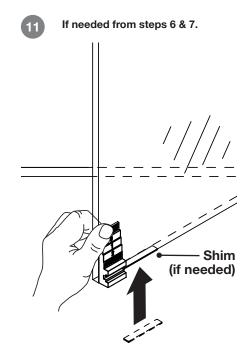


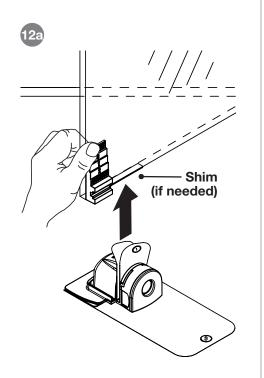


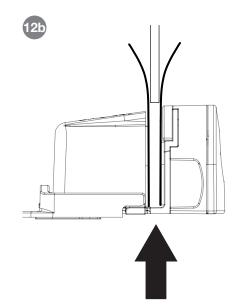
CAUTION: Be sure that the shim is not wider than the thickness of the glass door.



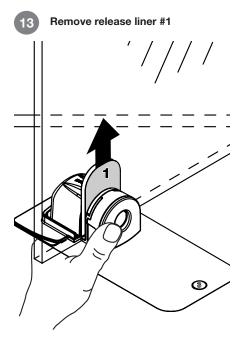


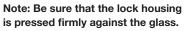


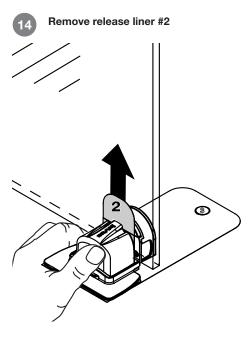




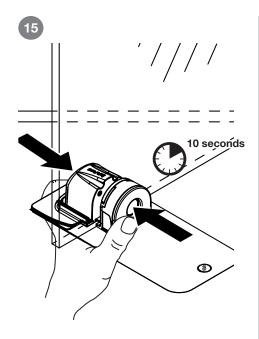
CAUTION: Be sure that the glass goes between the 2 adhesive liners on the lock housing and that the lock is pressed against the bottom edge of the glass or shim (if needed).

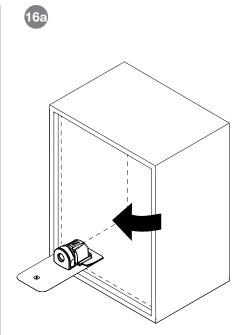


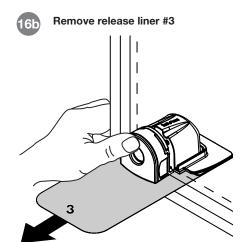


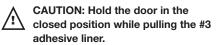


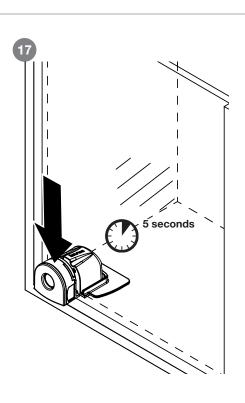
Note: Be sure that the lock housing is pressed firmly against the glass.

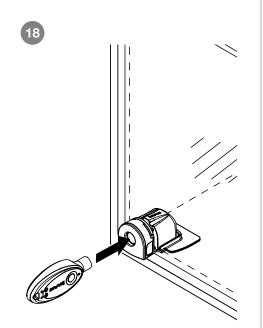




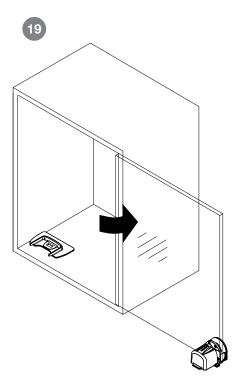




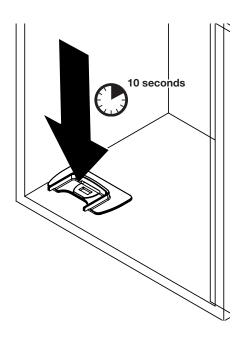




**Note:** If the key does not beep and makes a "knack-knack" sound it means the key was pulled away too soon. Try again and wait for the beep before pulling the key away.





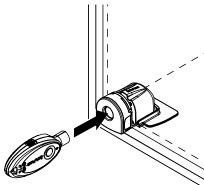


## **Use Instructions:**



## PL901

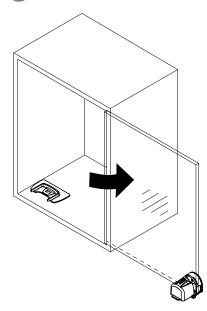
To unlock the L440, hold the IR3 key up to the IR dot on the lock housing and press the button. When the key beeps remove the key.



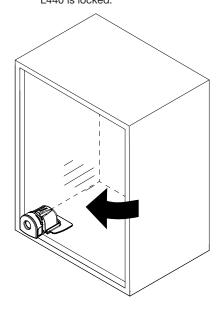
**Note:** If the key does not beep and makes a "knack-knack" sound it means the key was pulled away too soon. Try again and wait for the beep before pulling the key away.



Open the door.



To lock the L440, shut the door and listen for the click to confirm that the L440 is locked.



SD0456 Rev6 06/13/2017



www.invue.com

NA / LATAM // 704.752.6513 • 888.55.INVUE EMEA // +31.23.8900150 APAC // +852.3127.6811

© 2016 InVue Security Products Inc. All rights reserved. InVue is a registered trademark of InVue Security Products.